



Food insecurity among Canadian youth and young adults INSIGHTS FROM THE CANADA FOOD STUDY

Jasmin Bhawra, MSc, PhD(c), Sharon Kirkpatrick, RD, PhD, David Hammond, PhD



BACKGROUND

Food insecurity in Canada



- Over 1 in 10 households in Canada are food insecure
- Underlying causes of food insecurity are multifactorial and complex
 - Income and income sources
 - Housing circumstances
 - Household composition
- In Canada, youth and young adults are amongst the most vulnerable



BACKGROUND

Objective

Sociodemographic characteristics

•Self-reported health:

General health

- •Mental health
- Diet quality

Household food security among young adults




Study Design



Measures

- Household Food Security Survey Module
 - 18 questions (10 adult, 8 child)
- Sociodemographic characteristics
 - Age, sex, race/ethnicity,
 education/employment status, income
 adequacy, parental status, body mass index
- Perceived health
 - General health, mental health, diet quality





Level of Food Insecurity

Food Secure

 "had access, at all times throughout the previous year, to enough food for an active, healthy life for all household members"



Level of Food Insecurity

Food Secure

Moderate Food Insecurity

 "had access, at all times throughout the previous year, to enough food for an active, healthy life for all household members" "compromise in quality and/or quantity of food consumed"



Level of Food Insecurity

Food Secure

 "had access, at all times throughout the previous year, to enough food for an active, healthy life for all household members"

Moderate Food Insecurity

 "compromise in quality and/or quantity of food consumed"

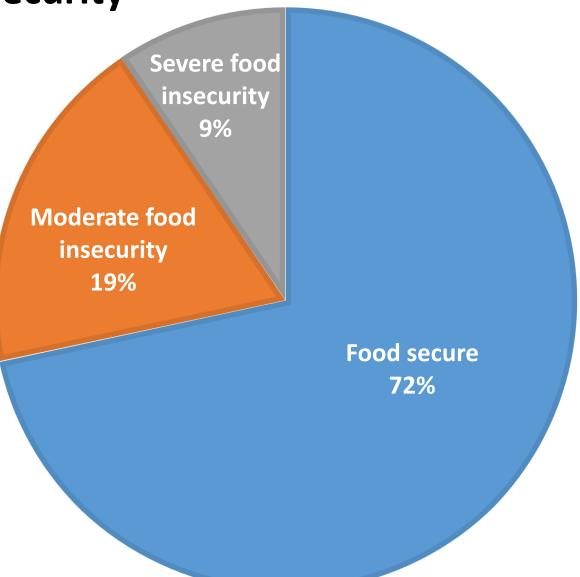
Severe Food Insecurity

 "reduced food intake and disrupted eating patterns"



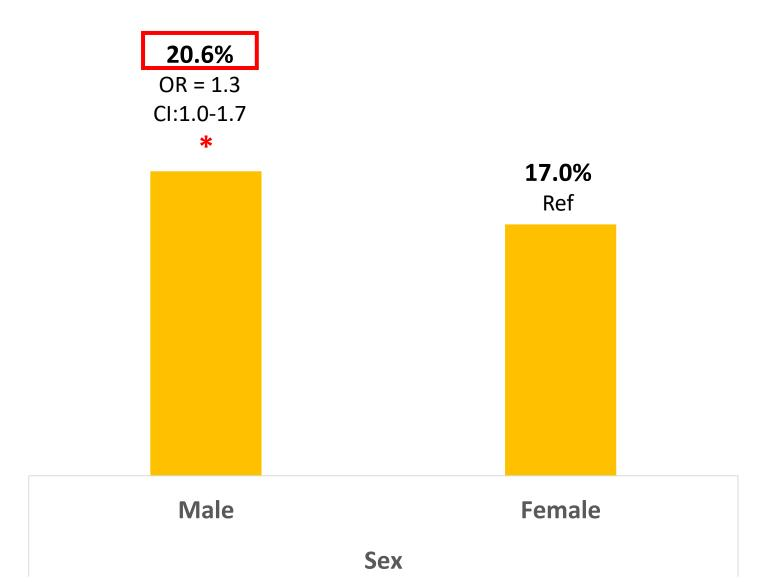
Household Food Insecurity

Over **1 in 4** households (28%) lived in food insecure households



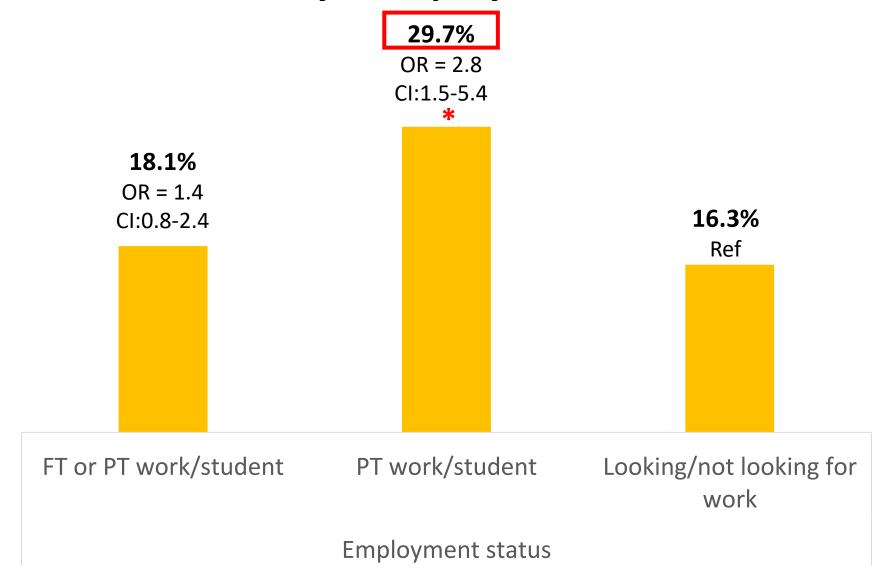


Moderate Food Insecurity - Sex



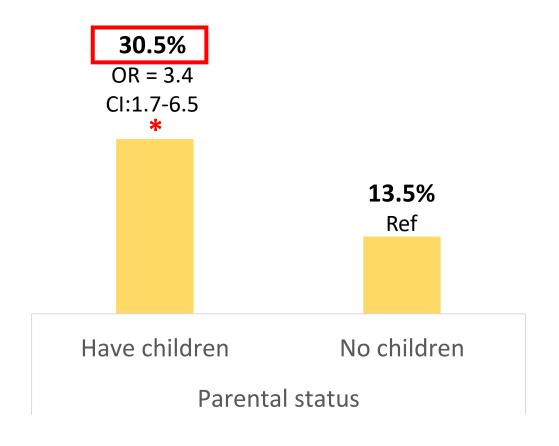


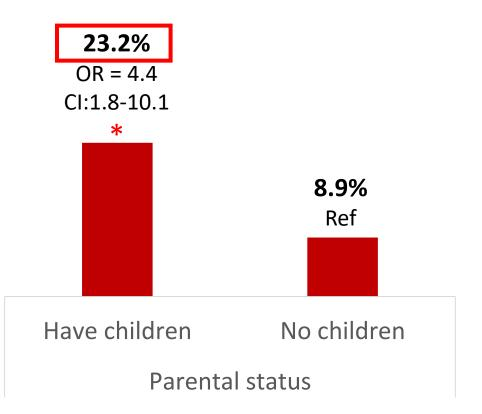
Moderate Food Insecurity – Employment Status





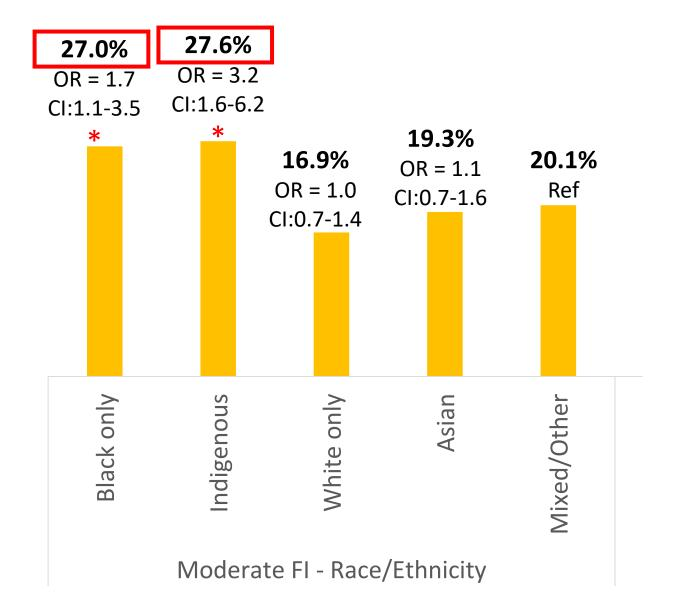
Moderate and Severe Food Insecurity – Parental Status





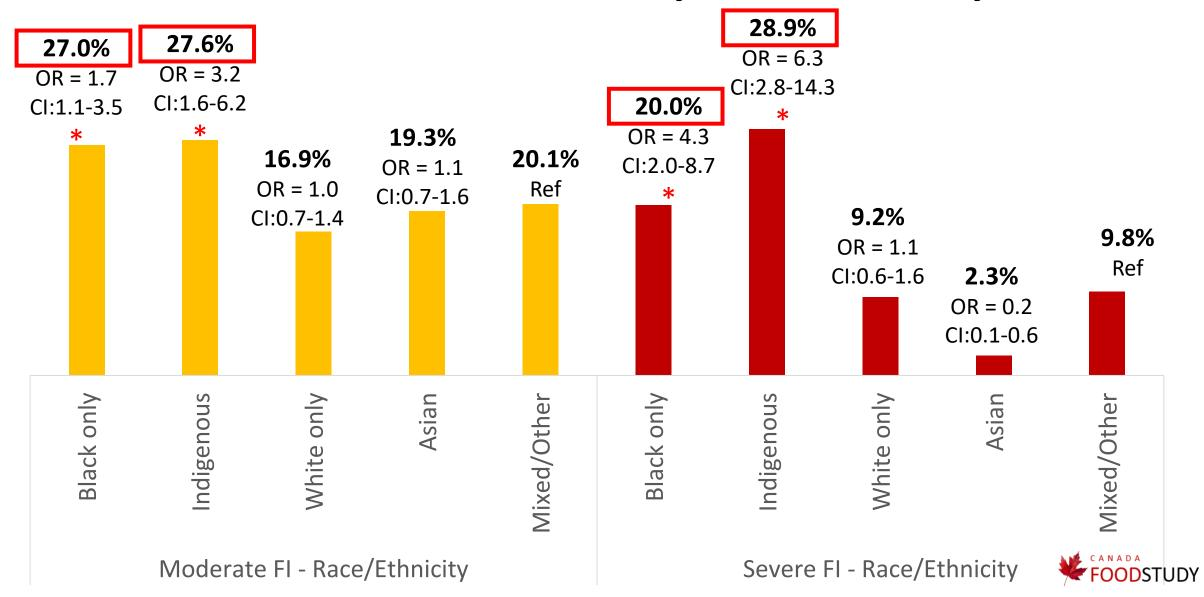


Moderate and Severe Food Insecurity – Race/Ethnicity

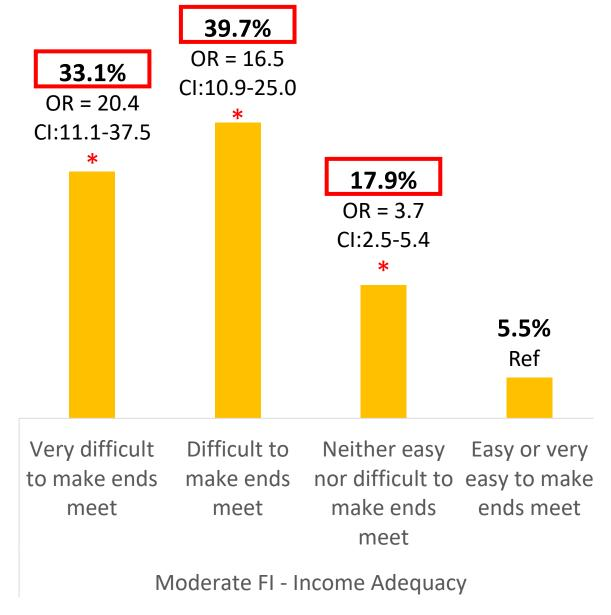




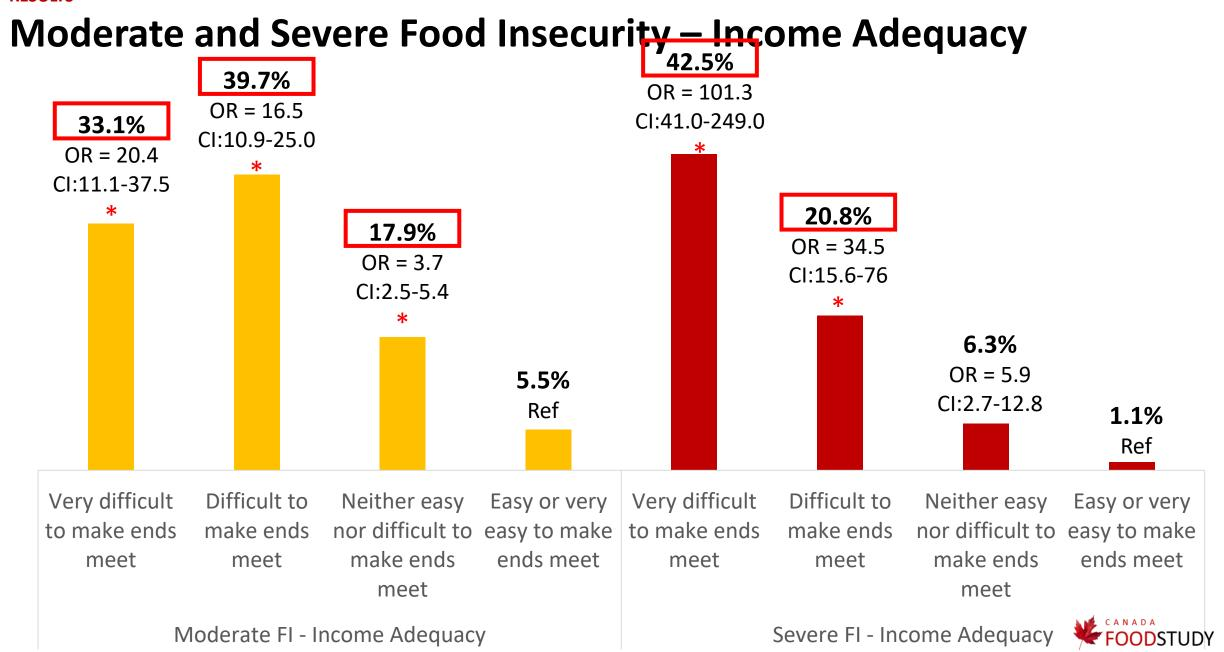
Moderate and Severe Food Insecurity – Race/Ethnicity



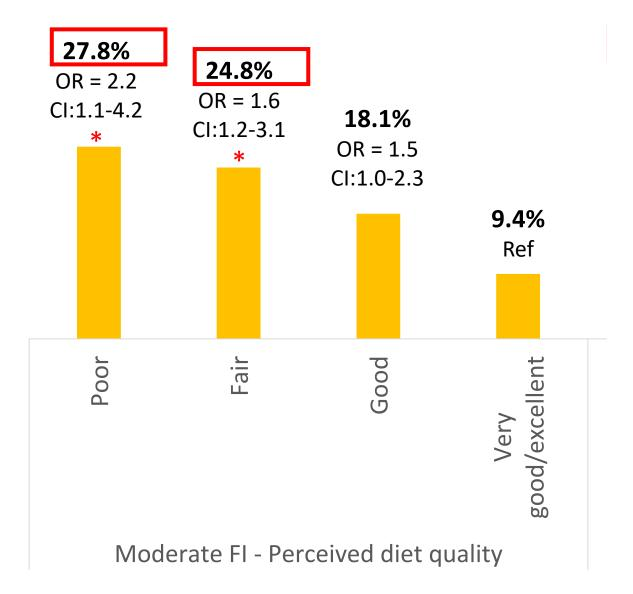
Moderate and Severe Food Insecurity – Income Adequacy





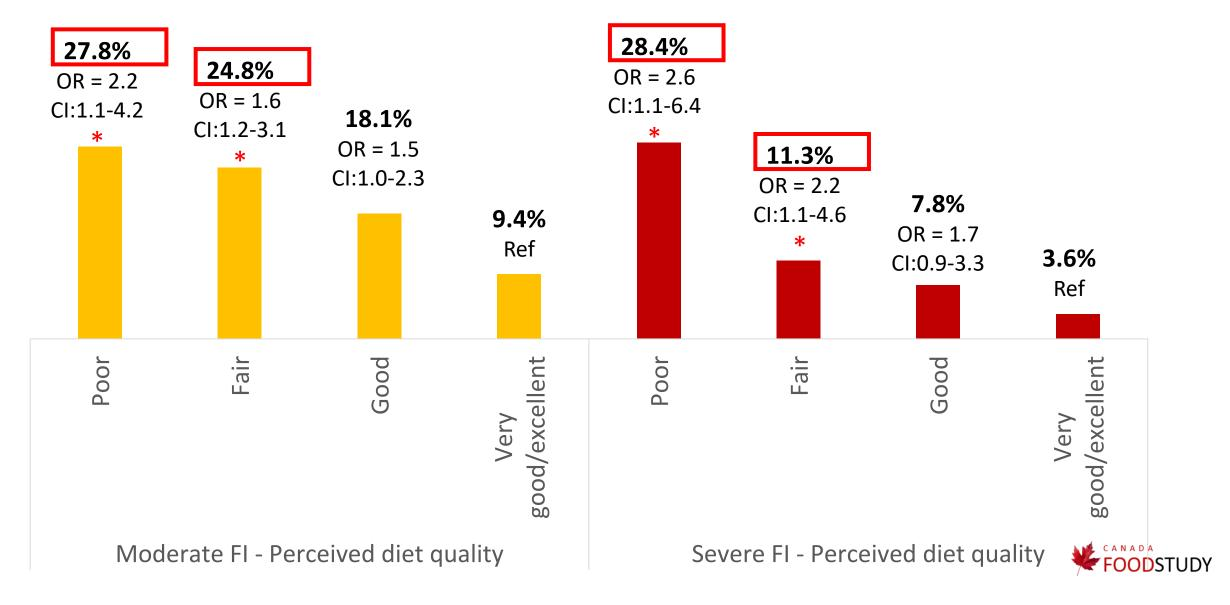


Moderate and Severe Food Insecurity – Diet Quality

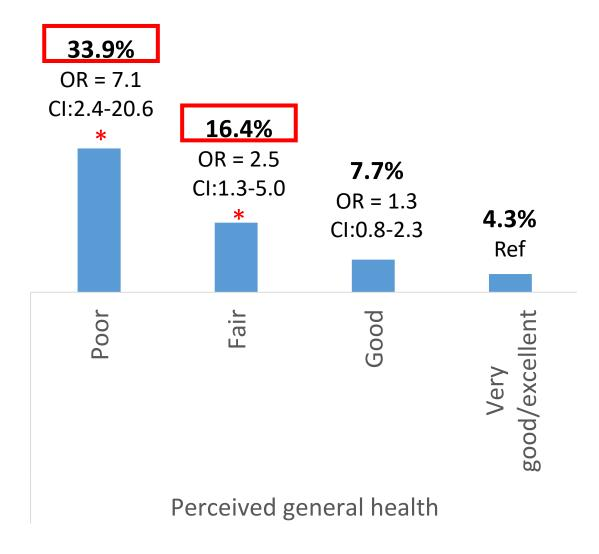




Moderate and Severe Food Insecurity – Diet Quality

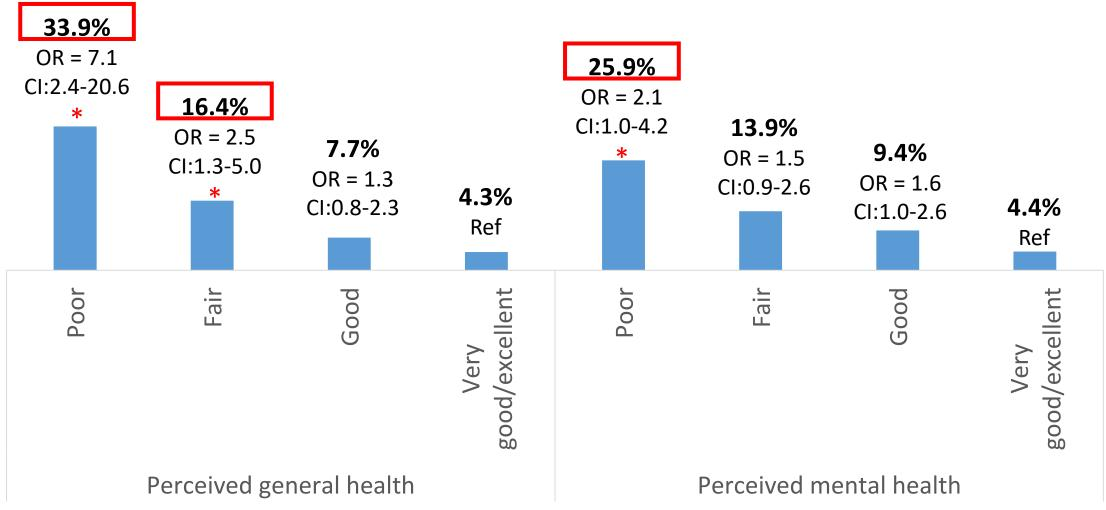


Severe Food Insecurity – General Health





Severe Food Insecurity – General Health





DISCUSSION

Concluding Remarks



- Higher estimates of food insecurity among young adult sample compared to the general Canadian population
- Need to target income and employment opportunities
- This could include:
 - Income protection
 - Improved benefits for low income households
 - Increased social assistance
 - Investment in subsidized housing



Acknowledgements

- Public Health Agency of Canada
- Canadian Institute of Health Research
 - Dr. Hammond: CIHR-PHAC Applied Health Research Chair
- Canada Food Study team









Jasmin Bhawra MSc, PhD(c)

SCHOOL OF PUBLIC HEALTH & HEALTH SYSTEMS UNIVERSITY OF WATERLOO

EMAIL JASMIN.BHAWRA@UWATERLOO.CA

References

- 1. PROOF. (2014). Household food insecurity in Canada. proof.utoronto.ca/food-insecurity/ (accessed July 2018).
- 2. Food and Agriculture Organization of the United Nations (FAO). (2018). The state of food security and nutrition in the world. http://www.fao.org/state-of-food-security-nutrition/en/ (accessed March 2019).
- 3. Statistics Canada. (2010). Canadian community health survey. https://www150.statcan.gc.ca/n1/pub/82-625-x/2010001/article/11162-eng.htm (accessed July 2018).
- 4. Public Health Agency of Canada. (2014). The chief public health officer's report on the state of public health in Canada, 2011: Youth and young adults life in transition. https://www.canada.ca/en/public-health/corporate/public-health-canada/chief-public-health-officer-report-on-state-public-health-canada-2011.html (accessed July 2018).
- 5. Government of Canada. (2012). The household food security survey module (HFSSM). https://www.canada.ca/en/health-canada/services/food-nutrition/food-nutrition-surveillance/health-nutrition-surveys/canadian-community-health-survey-cchs/household-food-insecurity-canada-overview/household-food-security-survey-module-hfssm-health-nutrition-surveys-health-canada.html (accessed July 2018).
- 6. Statistics Canada. (2015). Percentage of individuals living in households with moderate or severe household food insecurity, by age group, household population aged 12 and older, Canada 2011-2012. https://www150.statcan.gc.ca/n1/pub/82-625-x/2013001/article/11889/c-g/desc/desc02-eng.htm (accessed July 2018).
- 7. Dietitians of Canada. (2016). Prevalence, severity and impact of household food insecurity: A serious public health issue. https://www.dietitians.ca/Downloads/Public/HFI-Background-DC-FINAL.aspx (accessed July 2018).

EXTRA SLIDES

BACKGROUND

What is food insecurity?

- Food insecurity is a serious public health concern worldwide¹
- Manifestations range from worry and anxiety about accessing sufficient food, to compromises in diet quality and quantity¹⁻³
- Associated with numerous health problems in short- and longterm⁴⁻⁷
 - Poor mental health and depression
 - Type 2 diabetes
 - Asthma
 - Compromised immune function



DISCUSSION

Consistent with existing literature

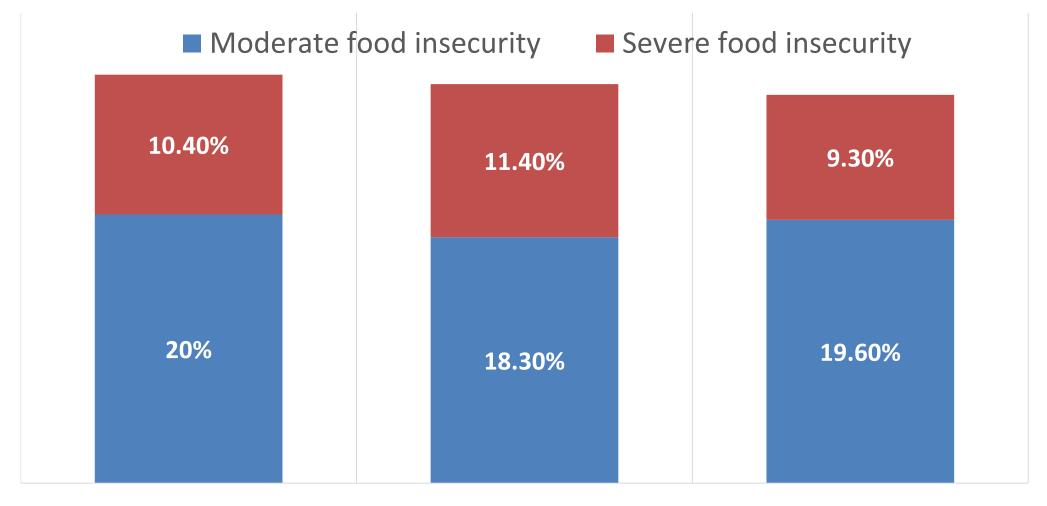
- Sociodemographic correlates of food insecurity^{3,8-10,12,14,19}
- Income adequacy as a strong correlate of food security status.
- Households with children were more likely to be classified as food insecure.
- High levels of vulnerability among Indigenous and Black Canadians, who were more likely to live in moderately and severely foodinsecure households.

What's new?

- Study estimates are somewhat higher than estimates for the overall Canadian population.^{2,3}
 - Estimates among young adults may be higher because of their stage in the life course, which is often characterized as a period of transition, i.e., moving outside of caregivers' homes and care and potentially experiencing precarious employment status and income.¹⁰⁻¹³
- Mixed evidence on the relationship between weight status and food insecurity among young adults. 38,39
- Comment on trends with selfreported health.



Food insecurity by age group





Moderate Food Insecurity - BMI

